

OFFICE BUGS ON THE RISE

Gabor Szappanos Sophos, Hungary

gabor.szappanos@sophos.com

ABSTRACT

It has never been easier to attack *Office* vulnerabilities than it is nowadays. Office exploits have always been high-value assets for criminal groups because Microsoft Office documents are very efficient in delivering their malicious content - users tend to open them without a second thought. This paper will look more deeply into the dramatic changes that have happened in the past 12 months in the Office exploit scene - a scene that has appeared stale in the past couple of years, with only one or two new vulnerabilities appearing each year that made their way to the commercial exploit builders. There has always been a hunger for new exploitable Office vulnerabilities in cybercrime, but the most important builders supported exploits that had been fixed for a couple of years already - which hurt the efficiency of the malware delivery process. 2017 brought a drastic change in many respects. The number of widely used exploits multiplied compared to the previous five years. More importantly, the new exploits turned out to be much simpler. The previous major vulnerabilities were complex memory corruption vulnerabilities, and working with them required a deep knowledge of document file formats and an advanced understanding of the concepts of exploitation. Last year's new vulnerabilities, on the other hand, were much simpler logic bugs (CVE-2017-0199, CVE-2017-8759) or very simple classic stack overflows (CVE-2017-11882, CVE-2018-0802) - easier to understand and more robust to detection evasion tweaking.

Creating builders for these exploits is no longer the privilege of skilled hackers – average programming skills are now sufficient. As a result, we have seen a lot of these builders showing up on *GitHub*, free for the taking. This triggered a decline in the usage of commercial exploit builders: their usual customers switched to the free offerings. In this paper we will look at this transition, and at the efforts of the commercial exploit builder developers to keep up with the changing trends. The easy availability of these builders enabled many cybercrime actors to use the exploits with little to no investment, resulting in the large number of *Office* exploit-related attacks seen in the past 12 months.

The life cycle of an *Office* exploit starts with initial zero-day targeted attacks, then at some point a few well-resourced cybercrime groups start using it. Later, the exploit ends up in builders, which leads to an explosion of its use by many groups, hitting the general user population.

This cycle usually takes a few months, as we have observed with many exploits in the past few years. However, last year, driven by the great demand for fresh *Office* exploits, the cycle was cut down to just weeks.

This paper will reconstruct the timeline one of the hottest *Office* exploits (CVE-2017-0199) that featured the following typical scenarios in its life cycle:

- Zero-day APT activities.
- Enthusiastic security researchers playing with the exploit.
- APT groups experimenting with bypassing virus scanners.
- The appearance of exploit builders (both commercial and free).
- The explosion of the usage of the exploit in cybercrime.

INTRODUCTION

2018 brought a dramatic change in the usage of document exploits. The old legacy exploits that had been so popular in the previous couple of years became obsolete and were replaced with the emerging exploits of 2017 and 2018. In our research we investigated the malware attacks that used *Microsoft Office* exploits in the first quarter (Q1) of 2018.

The key findings are the following:

- New vulnerabilities from 2017/2018 completely replaced the old ones: 96% of the attacks were carried out using vulnerabilities that were no more than a year old.
- This was powered by the emergence of a new generation of exploit builders: three new exploit builders were responsible for 75% of the attacks, while the older tools were completely abandoned.
- Over 90% of the attacks used Rich Text Format documents because of the powerful obfuscation methods it enables.
- Criminal groups who previously had no interest in *Office* exploits started to use them in their distribution campaigns, adding previously unseen malware families (most notably Trickbot) to this specific threat scene.
- New exploits were utilized with a shorter turnover time, usually within weeks of discovery.

DOCUMENT EXPLOIT STATS

Figure 1 shows the overall distribution of vulnerabilities in the 2018 Q1 malware campaigns.

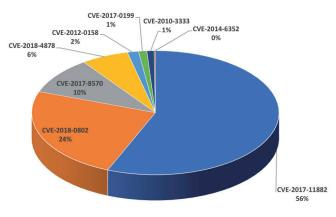


Figure 1: Exploit prevalence in attacks.

In a number of cases, the criminals used samples with multiple exploits within the same file; in these cases, each of the vulnerabilities was accounted for in the final stats.

1



The most prominent exploit in use was one targeting the recent *Equation Editor* vulnerability (CVE-2017-11882) – this alone was responsible for over half of the attacks. Combined with the newer CVE-2018-0802 variation of the same kind, attacks on the *Equation Editor* component were responsible for 80% of all *Office* exploitation attempts.

The even newer Flash vulnerability (CVE-2018-4878) also made a significant impact, landing in fourth position in the chart, indicating that fresh vulnerabilities quickly make their way through the ecosystem.

It is worth mentioning that the high prevalence of the two previously mentioned 2018 vulnerabilities is mainly attributable to the Threadkit builder, which uses multiple new vulnerabilities.

However, analysing the latest attacks indicates that some exploits don't stick around: shortly after the Flash bug was added to the kit, we saw it used in many attacks, but as time went on, the exploit was dropped from the malicious samples.

A similar thing seemed to happen with the CVE-2018-8174 *Internet Explorer* exploit: it was added to Threadkit, used in a few instances, but not utilized thereafter.

It was interesting to observe that, after dominating the second half of 2017, the CVE-2017-0199 vulnerability fell off the charts. This was the vulnerability that last year broke the four-year dominance of the infamous CVE-2012-0158 vulnerability that just didn't seem to want to go away [1]. Not more than six months later, it had joined the other obsolete old bugs down the plughole.

This proves that criminals are quick to turn their attention to newer vulnerabilities if they are given a chance. By 'chance', we mean a new exploit builder.

We have observed that a complete shift can happen in the usage of vulnerabilities, and within a very short time frame – only a couple of months are needed.

EXPLOIT BUILDERS

It is no secret that cybercrime groups prefer to use exploit builders rather than creating the malicious files themselves. The impact of the builders in 2018 was clear. We have seen the offspring of at least four exploit builders, with the documents generated by them responsible for 75% of all the attacks.

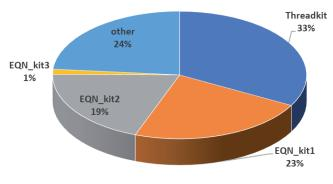


Figure 2: Exploit builder utilization in attacks.

The most active of the builders was Threadkit, which alone was responsible for one third of all incidents.

It is important to note that the old exploit builders – like Microsoft Word Intruder and AKBuilder, using the older *Microsoft Office* vulnerabilities – were completely absent from the attacks.

In the following sections we summarize the characteristics of the samples and campaigns related to the exploit builders featured in our stats. In most cases we have not (yet) been able to identify the builder itself, we have merely observed the effects of its utilization.

Threadkit

Threadkit is a commercial product implemented in Python, sold on Russian-speaking underground forums. The typical price is 800 USD for the licence; 400 USD for an update [2].

Threadkit supports all of the recent vulnerabilities:

- CVE-2017-0199
- CVE-2017-8750
- CVE-2017-11882
- CVE-2018-0802
- CVE-2018-4878
- CVE-2018-8174

The generated samples are RTF documents that contain multiple exploit blocks, each exploiting one of the above-listed vulnerabilities.

A typical exploited document has multiple consecutive exploit blocks that independently trigger the batch installer that finally executes the Win32 payload, which is also embedded in the malicious document.

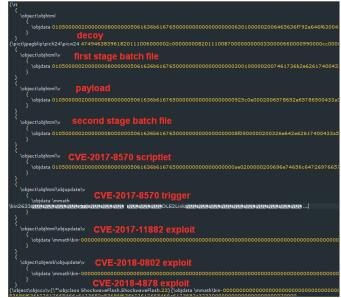


Figure 3: Structure of a Threadkit-generated document.



In the incidents observed in 2018 Q1, all of the samples were droppers, as described above. Recently, we have started to see downloaders, where the embedded executable is missing, and a short PowerShell script is triggered that downloads the Win32 payload from an external website.

The malware families distributed in the Threadkit-related incidents (weighted by the number of reports) are shown in Figure 4.

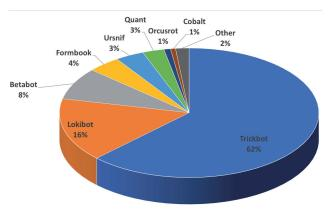


Figure 4: Payload delivered in Threadkit-powered attacks.

The distributed payload had a couple of newcomers. Threadkit was the only builder to deliver Trickbot (in a couple of very intensive campaigns), Ursnif and Quant loader – malware families that we had not seen associated with *Office* exploits before. Apparently, cybercrime groups that had previously used other methods to distribute their payload were now purchasing this exploit builder and starting to use it for their campaigns.

Other than that, the usual low-end cybercrime gangs utilized Threadkit to deliver their usual malware payloads (e.g. Lokibot, Betabot).

EQN_kit1

This builder generates RTF documents to exploit the CVE-2017-11882 vulnerability. Junk keywords are inserted at certain positions in the RTF file.

In the example shown in Figure 5, tags like this are the junk content:

\PTBWFFWPJMMPZERXAKDUDXJVEFWSAJRXEMBQIPJWRPZSGTVLG CVXYMHOPUQBEJAMAJRKGBWDFDLEJZCOMAXBKQIADEDIXPQRTJSP DZNFYNLZWLAHLQHSQLDWUBJADYHGRAKZYSBDOHQWYKRXOGFVCFX KRAUYKYCCZYFSXLWWVFQFZMIMPSAINMBSTGPHAQZFCUWCFDCS

These tags have no role in the exploitation process; in fact, the RTF parser in *Word* ignores them when opening the files.

The payloads delivered by EQN_kit1 are shown in Figure 6.

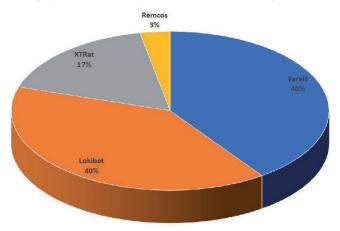


Figure 6: Payloads delivered by EQN_kit1.

Only four malware families were observed as being delivered by this kit, and those are the usual low-end cybercrime trojans. It looks like this is not a commercial tool but a custom solution (developed by modifying one of the many free builders) used by only one or a few closely connected criminal groups.

EQN_kit2

This kit generates samples that exploit the CVE-2017-11882 vulnerability. The generated samples are usually *Word* RTF documents or *Excel* XLSX workbooks, but we have seen PDF files with embedded RTF as well. It is much more sophisticated than the previous builder, and very likely a commercial tool. A recent case involving this builder was documented in [3].

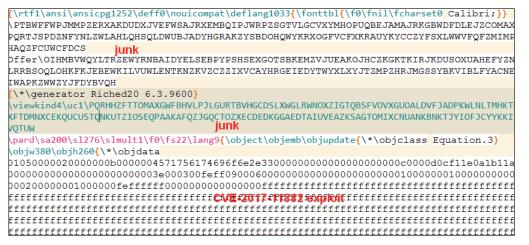


Figure 5: EQN_kit1-generated document.

0000000400:	52	00	6F	00	6F	00	-74	00	Τ	20	00	45	00	6E	00	-74	00	Root Ent
0000000410:	72	00	79	00	00	00	00	00	Т	00	00	00	00	00	00	00	00	ry
0000000420:	00	00	00	00	00	00	00	00	Т	00	00	00	00	00	00	00	00	-
0000000430:	ЙЙ	ЙЙ	Т	ЙЙ	ЙЙ													
0000000440:																		_ ♦ ÿÿÿÿÿÿÿÿÿ
0000000450:																		A F
0000000460:																		Equation CLSID
0000000470:																		.DOGW Po
																		©0le10Na
0000000490:																		tive
0000000440:																		0100
00000000100-										00								

Figure 7: Stripped down object in EQN_kit2.

The samples exploit the vulnerability in a very peculiar way. Usually, the malicious samples targeting this vulnerability have an embedded *Equation Editor* object, which is stored as an embedded *Equation Editor* stream. The samples generated by EQN_kit2 are different: they contain only an Ole10Native stream and the CLSID for the *Equation Editor* object.

This alone is enough for *Microsoft Word* to handle the embedded object and trigger the vulnerability. The stream contains the exploit trigger, followed by a very short redirector code (which points to the second-stage shellcode), and finally an address to a location in EQNEDT32.EXE (ROP address) that contains a RET instruction. This RET instruction is the first to execute after the exploit is triggered and continues the execution on the first-stage redirector code.

The polymorphic redirector code calculates the memory address of the second stage in one of the registers and jumps there. But the calculation of the memory address varies from sample to sample. In one of the samples the values might be set by a combination of MOV and ADD, as shown in Figure 8.

R9	7D	DD	E7	10		mou	0.014	105700706	
						mov		1AE7BD7Dh	
81	E1	BC	FD	4D	E4	and	ecx,	ØE44DFDBCh	
8B	11					mov	edx,	[ecx]	
8B	ØA					mov	ecx,	[edx]	re dive stor
BA	54	86	3D	21		mov	edx,	213D8654h	redirector
81	C2	50	E1	08	DF	add	edx,	0DF 08E 15Ch	
8B	32					mov	esi,	[edx]	
51						push	ecx		
FF	D6					call	esi		
05	76	70	Dő	E6		add	eax,	0E6D67076h	
2D	6B	6F	Dő	E6		sub	eax,	ØE6D66F6Bh	
FF	ΕØ					jmp	eax		
46						db 4Ah	1; J		
3B	5D	41	00			dd 4150	3Bh	ROP address	

Figure 8: Redirector variation 1.

In another sample it is achieved by a combination of MOV and XOR, as shown in Figure 9.

BB	4D	46	65	A7		mo	v e	bx,	0A765464Dh
81	C 3	EF	76	ΕØ	58	ad	i e	bx,	58E076EFh
8B	13					mo	v e	dx,	[ebx]
8B	2A					mo) e	bp,	[edx]
BF	BC	E4	ØF	CC		mo	v e	di,	OCCOFE4BCh
81	F7	0C	83	49	CC	X01	r e	di,	0CC49830Ch
8B	3F					mo	v e	di,	[edi]
55						pu	sh e	bp –	
FF	D7					cal	ll e	di	redirector
83	C 0	40				ad	i e	ax,	4Ch ; 'L'
FF	ΕØ					jm) e	ax	
57	28	5B	3D			bb	3D5B28	157h	
δE	BØ	DC	B7			bb	ØB7DCB	196E	
E4	EB	42	00			dd	42EBE4	ιh	ROP address

Figure 9: Redirector variation 2.

In other samples OR and SUB instructions were also used to perform the same task. Additionally, the address of the RET instruction varies from sample to sample – after all, EQNEDT32. EXE contains a lot of RET instructions to choose from.

The second-stage shellcode is protected by a highly polymorphic decryptor layer, which performs a four-byte XOR decryption. There are a lot of junk redirections to make the code analysis difficult.

The decrypted final code is a downloader that gets the Win32 payload from an external website and executes it.

aHttpInfodayclu		
	unicode	0, <http: apple.exe="" infodayclubhai.com="">,0</http:>
AppdataAsdfds_		
	unicode	0, <%APPDATA%\asdfds.exe>,0
	db 0	
	db Ø	
	push	ebp
	mov	ebp, esp
	sub	esp, 180h
	mov	edi, ecx
	xor	eax, eax
	mov	ecx, eax
	dec	ecx
	mov	[ebp-148h], edi
	repne so	
	mov	[ebp-144h], edi
	lea	edx, [ebp-180h]
	push	edx
	call	sub_7DA
	mov	eax, [ebp-180h]
	push	dword ptr [eax+4]
	call	get_kernel32
	mov	ebx, eax
	mov	ecx, [ebp-17Ch]
	push	dword ptr [ecx+4]
	push	eax
	call	get_import

Figure 10: Final downloader shellcode.

The malware families distributed by the samples generated with this kit are shown in Figure 11.

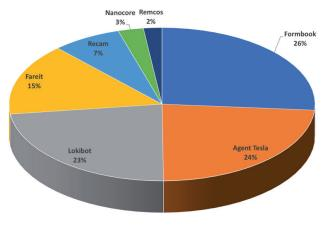


Figure 11: Payload delivered by EQN_kit2.



The families are the typical tools used by the Nigerian BEC scammers, who are the typical customers of this kit. Agent Tesla, Lokibot and Fareit were long-time favourites of these groups, while Formbook has recently been added to their toolkit.

EQN_kit3

Only a handful of malicious documents were seen belonging to this group, which is responsible for only 1% of the attacks. The small number of samples and incidents does not give us sufficient data to produce reliable stats.

The samples use the same exploit implementation as *Metasploit*, but the embedded object is obfuscated by embedding the data bytes in do-nothing \sqrt{par} tags, as shown in Figure 12.

(objdata {*\par574 0}{*\par603 1}{*\par736 0}{*\par943 5}{*\par778 0}{\ 0}{*\par884 2}{*\par701 0}{*\par196 0}{*\par354 0}{*\par411 0}{*\par *\par291 0}{*\par912 0}{*\par63 0}{*\par63 0}{*\par942 7 7}{*\par648 6}{*\par92 2} 7}{*\par66 2}{*\par62 3}{*\par65 6}{*\par94 2} 7}{*\par861 2}{*\par863 2}{*\par63 2}{*\par861 2}{*\par883 2}{*\par942 7 *\par953 0}{*\par120 0}{*\par866 0}{*\par86 0}{*\par863 0}{*\par979 0}{*\par872 6}{*\par874 726 4}{*\par872 7} *\par952 0}{*\par22 5}{*\par821 0}{*\par92 0}{*\par94 726 0}{*\par91 0}{*\par86 0}{*\par91 0}{*\par86 0}{*\par91 0}{*\par86 0}{*\par91 0}{*\par86 0}{*\par86 0}{*\par91 0}{*\par86 0}{*\par86 0}{*\par91 0}{*\par86 0}{*\par91 0}{*\par85 0}{*\par85 0}{*\par86 0

Figure 12: Obfuscation used by EQN_kit3.

For example, the nibble 0 is represented as * par574 0]. The RTF parser in *Word* ignores everything but the 0 value. Thus, the following RTF fragment

```
{\*\par574 0}{\*\par603 1}{\*\par736 0}{\*\par943 5}
{\*\par778 0}{\*\par611 0}
```

will be simplified to the three-byte sequence 010500 (which denotes the header of the embedded OLE object).

Other builders

There are many other exploit builders available for the new *Office* exploits. This section describes a handful of them. Some

of them may be connected to the builders listed in the previous sections, but there is no conclusive proof of that.

Embedi

The mother of all CVE-2017-11882 builders was the builder published by *Embedi* on *GitHub* [4] just a week after the initial *Microsoft* Security Bulletin [5]. This security company was the first to report the vulnerability and publish detailed information about it, along with a proof-of-concept builder (see Figure 13).

(On a totally unrelated note, in an interesting twist, the US Department of Treasury blocked the properties of *Embedi* for having provided material and technical support to Russia's Federal Security Service (FSB) [6].)

The builder is a Python script that assembles the exploited documents from the hard-coded header, trailer and exploit segments:

```
RTF_HEADER = R"""{\rtfl\ansi\ansicpg1252\deff0\
nouicompat\deflang1033{\fonttbl{\f0\fnil\fcharset0
Calibri;}}
```

{*\generator Riched20 6.3.9600}\viewkind4\ucl
\pard\sa200\sl276\slmult1\f0\fs22\lang9"""

```
RTF_TRAILER = R"""\par}
"""
```

OBJECT_HEADER = R"""{\object\objemb\objupdate{*\
objclass Equation.3}\objw380\objh260{*\objdata """

```
OBJECT_TRAILER = R"""
```

```
}{\result{\pict{\*\picprop}\wmetafile8\picw380\pich260\
picwgoal380\pichgoal260
0100090000039e0000000200
1c0000000000500000009020000000500000002010100000005
```

0000000102ffffff0005000002e01180000005000000b0200 00000050000000c02a0016002 120000026060f001a00fffffff000010000000c0ffffffc6

embedi / CVE-2017-11882		• Wate	h 28 🖈 Star	393 💡 Fi	ork 158	
> Code 🕕 Issues 💲 👘 Pull	requests 1 Projects 0	Insights				
oof-of-Concept exploits for CVE-	-2017-11882					
③ 3 commits	₽ 1 branch	♥ 0 releases	22	2 contributors		
ranch: master - New pull request			Find file	e Clone or d	ownload 🛪	
👯 kkkkkii Merge pull request #5 from ar7	zl/fix-link-to-microsoft-advisory		Latest commit	134a6595 on No	29, 2017	
example	first con	nmit		7 mc	nths ago	
) README.md	Fix link t	to Microsoft advisory		7 months ago		
webdav_exec_CVE-2017-11882.py	first con	nmit		7 mc	nths ago	
README.md						
CVE-2017-118 CVE-2017-11882: https://po	rtal.msrc.microsoft.com/en-US/sec	3.2	017-11882			
		.cgi?name=CVE-2017-11882	bout			
Research: https://embedi.co	ps://cve.mitre.org/cgi-bin/cvename m/blog/skeleton-closet-ms-office- h.blogspot.ru/2017/11/did-microsc	vulnerability-you-didnt-know-a				
Research: https://embedi.co Patch analysis: https://0patc DEMO PoC exploitation: http	m/blog/skeleton-closet-ms-office-	vulnerability-you-didnt-know-a				

Figure 13: Proof-of-concept builder by Embedi.



5	[FREE] Nebula	aOne BE	ETA Exploit-> Doc
	Aadhish		Posted 28 December 2017 - 02-48 AM #1 <
			NebulaOne BETA .doc exploit
	-		Microsoft Office 2007 Service Pack 3, Microsoft Office 2010 Service Pack 2, Microsoft Office 2013 Service Pack 1, and Microsoft Office 2016 allow an attacket to run arbitrary code in the context of the current user by failing to properly handle objects in memory, ska "Microsoft Office Memory Corruption Vulnerability". This CVE ID is unique from CVE-2017-11884.
	Member		
0	MEMBER		
Posts:		58	
Joined			
Reputa		0	
Likes:			
Credits			
Leeche			
			- Python and .NET Framework are required! Make sure you have them.
			- This is BETA version. Always expect bugs and errors.

Figure 14: NebulaOne advertisement.

```
0026060f000c004d61746854797065000020001c000000fb0280fe
00000000000090010000000402001054696d6573204e65772
0526f6d616e00fefffff5f2d0a6500000a000000000000000
002d0100000900000320a600110000300000313131000a00000
26060f000a00fffffff0100
```

```
00000001c00000fb02100007000000000bc02000000010202
2253797374656d000048008a
```

0100000a00060000048008a01fffffff6ce2180004000002d01 010004000000f00100000300 00000000

The builder itself was republished several times, and subsequent builders followed the same logic and even borrowed large chunks of code from it. This proof-of-concept code inspired many of the later released builders.

NebulaOne

This builder was promoted and distributed (for free) on hacking forums. Figure 14 shows an advertisement.

The Nebula builder is a .Net application, but it only serves as a user interface. The core of the builder is the exploit module, which targets CVE-2017-11882.

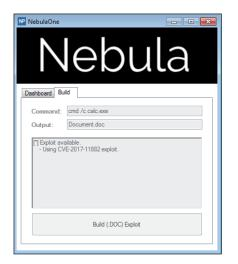


Figure 15: NebulaOne exploit module.

The exploit module itself is a standalone Python script, stored as a separate file in the */*bin directory.

This Python script is very similar to the original proof-ofconcept code released by *Embedi*. It uses an earlier implementation of the exploit that was limited to an at most 43-character-long command line. The other builders discussed here overcome this limitation with an improved implementation.

Omree

This is a Python script compiled into a standalone executable for easier portability.

C:\temp)omree -h usage: omree [-h] -c CMD -o OUTPUT [-i INPUT]
omree
optional arguments: -h,help show this help message and exit -c CMD,cmd CMD blas -o OUTPUT,output OUTPUT toise -i INPUT,input INPUT hasmhal
C:\temp}omree -c calc.exe -o test.rtf [*] Done ! output file> test.rtf

Figure 16: Omree usage.

The malicious documents generated by this kit match the characteristics of the EQN_kit1 samples except for the junk comments.

However, the object reference is slightly different, using

{\object\objemb\objupdate{*\a Equation.3}

instead of

{\object\objemb\objupdate{*\objclass Equation.3}

Anony_sec

This builder was published on *GitHub* and described in a Chinese forum [7]. We found several thousand malicious documents generated by this builder – it is very actively used (see Figure 17).





Figure 17: Anony_Sec builder usage.

This builder matches the EQN_kit1 samples most closely, but there are no random comments inserted. Still, EQN_kit1 is the most likely origin, with someone adding the random junk comment feature to the Python script.

Elm0d

A typical example of the current 'commercial' exploit builders available on the scene is the Elm0d (a.k.a Elmod) builder mentioned in [8].

Its pricing structure places it in the high-end market, with a yearly subscription rate of 450 USD [9].

	Elmo word/exc	D Explo EL Silent Exploit Bu	DIL
X	PURCHASE	CONTACT US	
			XX
		admin@elmod.ml	
		Get Now	
	6 Month	1 Year	Lifetime
	\$300 Creation and a constraints and a constraints and a constraints and a constraints and a constraints and a constraints and a constraints	4500 CREATERINARIA Band Siller Band Siller Band Siller Band Siller Band Siller Band Siller Band Siller	BOO CH 2017-2015-1460 Lea 103 207 Japon 207 Ja
	0	After Purchase Conatae us belo	w

Figure 18: Elm0d builder pricing.

The builder itself support multiple exploits, including most of the recent *Office* vulnerabilities. Unlike Threadkit, the documents generated by this builder will only contain a single vulnerability, selected during generation. Figure 19 shows the vulnerability selection process.

The higher price tag and the multiple selection of fresh vulnerabilities would indicate that there is some serious development effort behind the builder.

However, on looking behind the scenes (see Figure 20) we can see that this assumption is not correct. The modules that



Figure 19: Selection of vulnerabilities.

implement the individual exploits are stored as resources inside the executable. Taking a closer look reveals that the exploit modules for the *Office* vulnerabilities are nothing other than the freely available builders taken from *GitHub*.

Despite its fancy user interface, this builder is merely a pricey front end built around the free solutions.

TIMELINE OF AN EXPLOIT

We mentioned earlier in this paper that the new exploits follow an accelerated timeline compared to the vulnerabilities we had become accustomed to seeing in previous years. In this section we explain this observation in detail.

Microsoft Office exploits usually follow the same path – they go through a couple of stages in their life cycle, as illustrated in Figure 21.

The following stages are usual for exploits that end up being used in the wild:

- The exploit is used in limited-distribution early APT attacks.
- At some point the vulnerability is discovered and a patch is released.
- The exploit slowly exfiltrates into further targeted attacks.



WWW.VIRUSBULLETIN.COM/CONFERENCE

Name	Value	Type				
iii template	System.Byte[]	System.Byte[], mscorlib, Version=4.0.0.0, Culture=neutral, PublicKeyToken=b77a5c561934e089				
M LOGO	System.Drawing.Bitmap	System.Drawing, Bitmap, System.Drawing, Version=4.0.0.0, Culture=neutral, PublicKeyToken=b03				
Icon	(Icon)	System.Drawing.Icon, System.Drawing, Version=4.0.0.0, Culture=neutral, PublicKeyToken=b03f5				
0199 DOC grn	#!/usr/bin/env python"gen.py -M gen -w Exploit.doc -u	System.String, mscorlib, Version=4.0.0.0, Culture=neutral, PublicKeyToken=b77a5c561934e089				
11882_DOC_gen	import argparsefrom struct import packhead = r"'{\rtf1\a	System.String, mscorlib, Version=4.0.0.0, Culture=neutral, PublicKeyToken=b77a5c561934e089				
3.570_DOC_gen	import argparseimport osimport structimport randomimpor	System.String, mscorlib, Version=4.0.0.0, Culture=neutral, PublicKeyToken=b77a5c561934e089				
itsadmin	cmd.exe /c bitsadmin /transfer /download %LINK% %tm	System.String, mscorlib, Version=4.0.0.0, Culture=neutral, PublicKeyToken=b77a5c561934e089				
Exploit5	#!/usr/bin/env python"'Exploit toolkit CVE-2017-0199 - v	System.String, mscorlib, Version=4.0.0.0, Culture=neutral, PublicKeyToken=b77a5c561934e089				
Exploit5_module2	Set waR = CreateObject("WScript.Shell")waR.RegWrite "	System.String, mscorlib, Version=4.0.0.0, Culture=neutral, PublicKeyToken=b77a5c561934e089				
📄 gen	import getoptimport osimport shutilimport sysimport temp	System.String, mscorlib, Version=4.0.0.0, Culture=neutral, PublicKeyToken=b77a5c561934e089				
Moniker	XML version="1.0"? <scriptlet><registration descri<="" td=""><td>System.String, mscorlib, Version=4.0.0.0, Culture=neutral, PublicKeyToken=b77a5c561934e089</td></registration></scriptlet>	System.String, mscorlib, Version=4.0.0.0, Culture=neutral, PublicKeyToken=b77a5c561934e089				
Moniker_Downloader	XML version="1.0"? <scriptlet><registration descri<="" td=""><td>System.String, mscorlib, Version=4.0.0.0, Culture=neutral, PublicKeyToken=b77a5c561934e089</td></registration></scriptlet>	System.String, mscorlib, Version=4.0.0.0, Culture=neutral, PublicKeyToken=b77a5c561934e089				
MonikerAssembly	XML version="1.0"? <scriptlet><registration descri<="" td=""><td>System.String, mscorlib, Version=4.0.0.0, Culture=neutral, PublicKeyToken=b77a5c561934e089</td></registration></scriptlet>	System.String, mscorlib, Version=4.0.0.0, Culture=neutral, PublicKeyToken=b77a5c561934e089				
monk	try{%SH%.RegWrite("HKCU\\Software\\Microsoft\\Offic	System.String, mscorlib, Version=4.0.0.0, Culture=neutral, PublicKeyToken=b77a5c561934e089				
PNG	<definitions vbscript"="" xmlns="http://schemas.xmlsoap.org/wsdl/</td><td>System.String, mscorlib, Version=4.0.0.0, Culture=neutral, PublicKeyToken=b77a5c561934e089</td></tr><tr><td>Powershelldownloader</td><td>powershell.exe -ExecutionPolicy Bypass -windowstyle hid</td><td>System.String, mscorlib, Version=4.0.0.0, Culture=neutral, PublicKeyToken=b77a5c561934e089</td></tr><tr><td>STC .</td><td><html><head><script language=">Window.Re</definitions>	System.String, mscorlib, Version=4.0.0.0, Culture=neutral, PublicKeyToken=b77a5c561934e089				
#//usr/bin/env python # Exploit toolkit CVE-2017-0199 - v3.0 is a handy python script which provides a quick and effective way to exploit Microsoft Doc RCE. It could generate a malicious (Obfuscated) Doc file and deliver metasploit /						
Example commands						
1) Generate malicious Doc file # python cve-2017-0199_toolkit.py -M gen -w Invoice.Doc -u http://192.168.1.2/logo.HTA -x 1						
### Command line arguments:						
# python cve-2017-0199_toolkit.py -h						
This is a handy toolkit to exploit CVE-2017-0199 (Microsoft Word Doc RCE)						

Figure 20: Behind the scenes of the Elm0d builder.

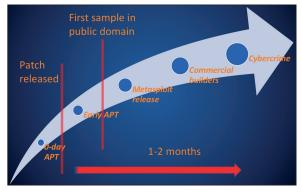


Figure 21: Life cycle of a typical Office exploit.

- At some point a sample becomes available to the security and criminal community.
- Within a few weeks, a *Metasploit* module is released.
- Within a couple of months, commercial exploit builders release support for the exploit.
- At this point the exploit is available for the cybercrime groups who start massive infection campaigns.

In this classical scheme there is an approximate one-to-twomonth window between a patch for the vulnerability being made available and the mass-distribution of the exploit by cybercrime groups. This allows enough time for defences to be prepared and for fixes to be deployed throughout organizations.

However, with the recent *Office* exploits we have observed an accelerated timeline that changes the nature of the game.

TIMELINE OF CVE-2017-0199

As an example, we take the most popular vulnerability of 2017, CVE-2017-0199. In this case we were able to reconstruct all

stages of the life cycle. The other vulnerabilities should follow the same path.

The main events related to the exploit are summarized in Table 1.

23/11/2016	First known sample of the exploit				
07/04/2017	McAfee releases report about zero-day samples [10]				
08/04/2017	FireEye first blogs about the exploit [11]				
10/04/2017	Massive Dridex distribution				
10/04/2017	Proofpoint releases report with first hashes [12]				
11/04/2017	Microsoft releases the patch [13]				
11/04/2017	FireEye releases full report [14]				
12/04/2107	AV evasion experiments start				
14/04/2017	Metasploit module released				
18/04/2017	Builder 1 released (based on Metasploit)				
24/04/2017	Builder 2 released (based on Dridex)				
08/05/2017	MWI support released [15]				
19/06/2017	Builder 3 first known sample (based on Builder 1)				
Table 1: Farly stages of CVF-2017-0100					

Table 1: Early stages of CVE-2017-0199.

This vulnerability has been used for months in targeted attacks. Most of the activity went on in March and April 2017, but the earliest sample that we could locate dated back to November 2016.

The vulnerability was first mentioned in a *McAfee* blog post talking about a recently analysed sample exploiting an unidentified zero-day *Office* vulnerability [10]. This forced *FireEye* researchers to come out with a follow-up post, revealing the fact that they had been working with *Microsoft* on this vulnerability [11] for some time. These two reports triggered wide media coverage and boosted general interest in the exploit.



At this point, most security researchers and virus labs had no reliable information about the exploit, let alone any samples. Yet somehow, the criminals behind the Dridex distribution campaigns found a working sample of the exploit and started using it for malware distribution, all within a day. They were able to react quickly because they were reusing existing distribution mechanisms, replacing only the first-stage downloader with the new exploit.

The large volume of exploited Dridex loader samples made it possible for security researchers to obtain samples, analyse them and publish reports. The first one was by *Proofpoint* researchers [12], who were the first to publish sample hashes.

This amount of exposure forced *Microsoft* to release a patch earlier than planned [13], after which *FireEye* published a report [14] containing full details of the exploit. At this point, information about the exploit was available in the public domain, and not surprisingly, experiments soon began.

Within a week a *Metasploit* module had been released, after which a series of free and commercial builders surfaced.

The timeline features a couple of unusual events, which are highlighted in Table 1.

First, massive cybercrime campaigns started while the exploit was still in zero-day stage. Second, the exploit builders appeared within a couple of weeks of the release of the patch.

As a result of the accelerated timeline, this exploit was already dominating the scene just two weeks after its initial public appearance, with over three quarters of all document exploit attacks using this new vulnerability.

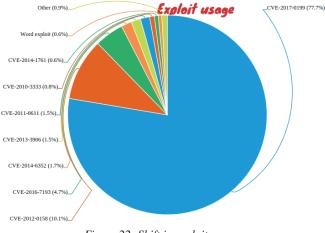


Figure 22: Shift in exploit usage.

Early APT

In the early lifetime of this vulnerability, it was used in a handful of targeted attacks.

FinSpy

Hash: fceffd0fb6959cca75c781bc3310b6e50f9b5941 Original name: testThis.txt

Downloads hxxp://95.141.38.110/mo/dnr/tmp/template. doc (decoy) and hxxp://95.141.38.110/mo/dnr/copy.jpg (payload) After completing its downloads, it displays a decoy that looks like it comes from a textbook for the military forces in Donetsk People's Republic.




Figure 23: Military-themed decoy used by FinSpy.

The payload was the commercial spyware program FinSpy [14].

Cybercrime

Soon after the initial exposure, an explosion of samples turned up, all related to cybercrime activities. It took a very short time for cybercriminals to jump on the opportunity and integrate the exploit into their malware distributions [5].

It is extremely rare for cybercriminals to manage to integrate an exploit while the vulnerability is still unpatched, but it happened in this case, with a handful of samples that were distributing the Dridex banking trojan.

Dridex

The first cybercrime campaigns started in the zero-day stage, on day before the *Microsoft* patch was released. Distributed in

🚔 FW: Sca	an Data 📃 🗖						
File Edit	t View Tools Message Help	1					
From:							
Date:	10 April 2017						
To: Subject:	FW: Scan Data						
Attach:	Fw: scan Data						
Muncher	of normal D	^					
	of pages: 2 ent File Type: PDF						
ritaciant	Attachment File Type: PDF						

Figure 24: Zero-day Dridex campaign.



email messages, the exploited documents delivered the Dridex banking trojan.

Hash: 3770051d8cb7df081b5409f2be3b8d6c916a2755

```
Original name: Scan_45807.pdf
```

First seen: 10/04/2017

Downloads hxxp://rottastics36w[.]net/template.doc

This sample was distributed in an unsophisticated form in email messages with hardly any content, as shown in Figure 24.

Hash: c10b1c9a34d3d09a720aacecd55f704fc42e1267

```
Original name: uk_confirmation_ph887064796.pdf
First seen: 11/04/2017
```

Activity:

Downloads hxxp://hyoeyeep[.]ws/template.doc; probably downloads hxxp://hyoeyeep[.]ws/sp.exe

This sample was distributed in large volumes in email messages, mostly in Australia. The messages were disguised as scanned images, and in some cases even the message date was faked in the header to date back to 2014, as can be seen in Figure 25.

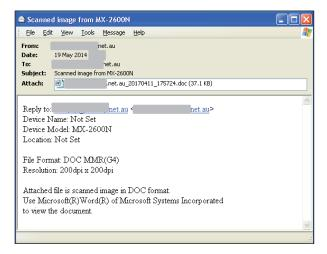


Figure 25: Dridex delivery message.

The AV evasion game

As information about the exploit become widespread, and the related samples became widely available (the latter mostly due to the massive Dridex distributions), security researchers and criminals started to experiment with it in an attempt to understand the exploit and find out how to evade detection by anti-virus programs. This generated a lot of test files from different sources. The following sections detail two typical examples.

Player 1: White hat researcher (?)

These samples were submitted to *VirusTotal* from China by the same submitter. The samples were derived from 04a2977b0307834806214fd219636711352b67c7 (Dridex downloader) by manually editing the RTF file in multiple points and eventually breaking the download URL. The original URL was hxxp://hyoeyeep[.]ws/template.doc, the changes are highlighted in the following list. All of the samples were

submitted on 13 April, two days after the availability of the original sample:

Hash: 289f7fcf7765890d324eb373d601667cfa0b09be Downloads hxxp://hyoeyeep[.]ws/template.do**d**

Hash: 064709d96ab41398fc2956edafb13d8835637abd Downloads h**s**tp://hyoeyeep[.]ws/template.doc

```
Hash: 0c20ffc3d9b8396d78eaa009ce5442af1aa177f8
Downloads hxxp://hyoeyeep.ws/templatc.doc
```

Player 2: Chinese APT(?)

These samples were submitted to *VirusTotal* from Vietnam by the same submitter.

The samples were derived from the Dridex downloaders (as one of the used file names suggests from the one with SHA256 value ae48d23e39bf4619881b5c4dd2712b8fabd4f8bd6beb0ae1 67647995ba68100e), but with more modifications than Player 1, who only changed a couple of bytes in the embedded object. In this case larger (though insignificant) portions of the RTF file were modified.

```
Hash: 660f52c8d1db7d700a04be2baac77f84da693b09
Original name: simpleize.rtf
First seen: 12/04/2017
```

This is the same as the original Dridex sample, with some of the decoy content removed.

Hash: 20978bcc3f08c3b7b850e8ec6c520449ad96db28 Original name: goc2.rtf First seen: 13/04/2017 Downloads hxxp://hyoeyeep.ws/template.doc

Then there were a series of samples from the same submitter that all had the download URL set to hxxp://127.0.0.1/s/ template.doc, a clear indication of being a test sample:

Hash: 5ad786f8835bc5e29339e12fb0a69ff589e845e1

Original name: ae48d23e39bf4619881b5c4dd2712b8fabd4f8b d6beb0ae167647995ba68100e_mod.doc

```
First seen: 13/04/2017
```

Hash: 7916bbc2af42fcb90bdd59336a7f2913ad7b1da4 Original name: mod2.rtf First seen: 13/04/2017

Hash: c3d491d92d6bfb5e3f6396beadcfd6b856468e86 Original name: mod2.rtf First seen: 13/04/2017

Hash: 93ab0452b1e1b2ea3b40e88ca182c02f94c084ce Original name: mod2z.rtf First seen: 13/04/2017

Hash: c578eeedc7d2fd0a1a3837dcc66d0b4792f3fdca Original name: mod2.rtf First seen: 13/04/2017

Hash: eef36fcdc606e072987c0a5b640200d7f8e2ab45 Original name: mod3.doc First seen: 13/04/2017



Hash 1922b1ab0b8b77412bb24d1496215b97b1829867

Original name: mod3.doc

First seen: 13/04/2017

The experiments culminated in the final sample, which was used in real-world attacks, mostly against Vietnamese targets:

Hash: c281898ca141104ba791dc146a4407f53814d00d

Original name: g-mirror.rtf

First seen: 17/04/2017

Reported from:

Activity:

Downloads hxxps://g-mirror.appspot[.]com/report.
rtf which downloads hxxps://g-mirror.appspot[.]com/
favicon.ico;

It drops two components:

- %PROFILE%\AppData\Roaming\Microsoft\Display Control Panel\DpiScaling.exe (installer)
- %PROFILE%\AppData\Roaming\Microsoft\Dynamic COM+\comuid.dll (main backdoor)

It registers the latter for autostart in HKCU\Software\Microsoft\ Windows\CurrentVersion\Run \rightarrow DpiScaling.

A backup copy of the original dropped component is created in an alternate data stream (ADS) – a rarely used trick that works only on NTFS file systems.

L Volume in drive C h Volume Serial Numbe	
Directory of	Local Settings\Temp
04/18/2017 0 <mark>3:16 AM</mark>	0 C97D.tmp 805,888 C97D.tmp:{F65C5FC1-53C0-4DF6-B3D9-84F8792
05D89):\$DATA 1 Fil 0 Dir	e(s) 0 hytes (s) 10,087,223,296 hytes free

Figure 26: Dimoc backup copy stored in ADS.

It also displays a simple decoy document in Vietnamese.

Tai lieu <u>cua Hoa</u>

Figure 27: Simple Vietnamese decoy content.

The decoy is stored as a resource within the executable file, with the bytes stored in reverse order, as shown in Figure 28.

The installer contains the payload in a similar way, stored with the bytes in reverse order, as shown in Figure 29.

File Edit View Action Help																		
[므····································	000979F0	00	00	00	00	24	BC	00	00	02	C1	00	0B	00	0B	00	00	••••\$14••• <u>Å</u> •••••
🗄 📇 1 01	00097A00	00	00	06	05	4B	50	6C	6D	78	2E	73	65	6C	79	74	73	••••KPlmx.selyts
	00097A10	2 F	64	72	6F	77	00	00	1D	70	00	00	00	00	00	00	00	/drow•••p•••••
	00097A20	00	00	00	00	00	00	OF	00	00	39	F8	00	00	07	1F	OF	•••••9ø•••••
E. String Table	00097A30	DF	B1	BF	00	21	00	00	00	08	00	06	00	14	00	2D	02	ß±¿•!•••••••-•
in a config rable	00097A40	01	4B	50	6C	6D	78	2E	65	72	6F	63	2F	73	70	6F	72	•KPlmx.eroc/spor
	00097A50	50	63	6F	64	00	00	1A	EB	00	00	00	00	00	00	00	00	Pcod · · · ë · · · · · · ·
ti in Version Info	00097A60	00																•••••W1•
i±îii 24	00097A70			00														~v•!
	00097A80			6C														KPlmx.ppa/sporPc
	00097A90			00														od•••A•••••
	00097AA0	00	00	00	10	00	00	02	C7	00	00	01	74	72	D8	EA	98	•••••Ç•••trØê~

Figure 28: Decoy document stored in the resources.

000006A8B0:	00	00	61	74	64	6.4	-10	915	1 (0	ЙЙ	00	20	00	00	00	00	- 4 - 3		
000006A8C0:	00 00	00 00	00	ด์ดี	61 00	64	ด์ดี	2E 00	60 00	ดด	00 04	ŐŐ	00 00	00 02	00 AA	00 00	atadr.`		B P
000006A8D0:	ЙЙ	ЙЙ	10	ЙЙ	ЙЙ	02	A9	E5	00	ดด	04	74	78	65	74	2E	▶ 5028	1.1	_
00000668E0:	ЙЙ	ЙЙ	NN.	ดด	ดด	ดด	н <i>т</i> ЙЙ	<u>Б</u> О	00	ดด	ЙЙ	ด์ดี	ด์ดี	йй	ด์ดี	ด์ดี	r 0 9a	UX.	cet.
00000668F0:	ЙЙ	ЙЙ	ЙЙ	ЙЙ	ЙЙ	ดด	ЙЙ	ЙЙ	I NN	ดด	00 Й1	BC	ЙЙ	<u>и</u>	СЙ	ЙЙ		6%	m).
0000066900:	ЙЙ	ЙЙ	ЙЙ	ЙЙ	ЙЙ	ดด	ЙЙ	ดด	I NN	ดด	NN	<u>4</u> й	ЙЙ	<u>й2</u>	F5	60 F8			
0000064910:	ЙЙ	00	ЙЙ	ЙЙ	ЙЙ	ดด	ЙЙ	00	I NN	ดด	ЙЙ	йЙ	ดด	00	ñЙ	ñЙ			Bõe
0000064920:	ЙЙ	ดด	NИ	ดด	ЙЙ	ดด	ЙЙ	ดด	00	ดด	NN NN	ดด	ดด	ЙЙ	ЙЙ	ดด			
000006A930:	ЙЙ	иN	1D	FC	ЙЙ	00 ИЗ	20	00	I NN	ดด	NN NN	00	ЙЙ	ЙЙ	00	оо ИN	⇔ii ♥p		
000006A940:	00	00	00	бŐ	йй	00	ด์ดี	00	00	้ดด	ЙЙ	00	ЙЙ	00	йй	ЙЙ	առ ≁ր		
000006A950:	00	ЙЙ	00	78	йй	03	25	34	00	ดด	ЙЙ	33	ЙЙ	03	2E	90	× ♥%4	3	¥.?
000006A960:	00	00	00	10	00	00	00	00	00	00	10	00	00	10	őŐ	00	× ♥%4	<u></u>	27 C
000006A970:	00	00	10	ЙЙ		10	00	00	01	- 4Й	00	02	00	03	78	E5	⊧ ⊧ ⊚	ຄ່ອ	¥zå
000006A980:	ดด	ЙЙ	<u>й4</u>	ดด	ดด	03	AЙ	00	00	-40 00	ЙЙ	00	ดด	03 01	óй	<u>й</u> 5	- i i i i i i i i i i i i i i i i i i i		⊎≥a ©‡
0000066990:	йй	йй	ดดิ	йй	йй	<u>Й1</u>	йй	0 5	00	ЙЙ	Ø2	йй	йй	йй	10	ЙЙ	Č 🗴		°
0000066960:	10	йй	йй	йй	йй	<u>й2</u>	СЙ	йй	I ññ	йй	10	йй	йй	Й1	87	63	⊢ ÖÅ		©¦¦c
000006A9B0:	ЙЙ	йй	йй	йй	йй	ด้ด	D4	йй	I ññ	<u>й2</u>	ÂÅ	йй	йй	ЙÅ	ด้า	ЙВ		e -	036
000006A9C0:	21	02	йÖ	EЙ	йй	ЙЙ	ด้ดี	йŏ	00	ด้ด	йй	йй	45		1E	D2	18 à 👘		Č●▲Ò
000006A9D0:	ŐŌ	04	01	40	йй	ЙЙ	45	50	00	йй	йй	йÖ	ดัด	ŏó	ŌŌ	őõ			
000006A9E0:	95	78	FB	6F	68	63	69	52	95	-7A	FB	6E	95	E7	66	74	•zûohciR•	700.4	off
ИИИИИ6А9F0:	95	28	FR	6E	95	E1	66	74	1 95	28	FB	6Č	95	D 5	66	74	•zûn•áft•	2û1.	äft -
0000066600	95	28	FR	FD	95	ĎØ	66	24	95	28	FR	5Å	95	Di	66	74	•zûý•Đft•		
000006AA10:	95	78	FR	ัดดั	95	7B	FR	6F	95	28	FR	64	95	Ê9	83	66	•zû •{ûo•		
000006AA20:	95	78	FB	7B	95	E4	66	74	95	28	FB	6F	95	ŽÁ.	FB	6F	•zû{•äft•		
0000066630:	95	28	FB	6F	ĈĞ.	14	9Å	28	60	йй	้ดดี	йÂ	ด้ดั	ЙЙ	ÔЙ	24	•zûoff¶s+	200	τ̈́č
00000666440:	ÔĂ.	ЙĎ	ЙĎ	ŽÊ.	65	64	6F	6D	20	53	4F	44	20	6Ĕ	69	20	OFF.edom	SOD	ni
0000066650:	6Ë	75	72	20	65	62	20	74	6F	6Ĕ	6Ē.	61	63	žñ.	ĞĎ.	61	nur eb to		
00000666660:	72	67	6F	72	70	20	73	69	68	54	21	ČĎ	40	й 1	B8	21	rgorp sih		
000006AA70:	ĊĎ	й9	B4	йй	ЙĔ	BA	1F	ØÈ	ดัด	ด้ด้	ดดิ	ĔЙ	ด์ดั	ดดิ	õõ	õõ	ío′ ∏≏v∏	à	
000006AA80:	йõ	00	õõ	ЙЙ	йõ	ÕО	ÔÔ	йõ	l õõ	ŏй	ЙЙ	õй	ЙЙ	ЙЙ	ЙЙ	ЙЙ			
000006AA90:	йŏ	йй	ЙЙ	йй	ЙЙ	йй	ЙЙ	йй	l õõ	йй	ЙЙ	йй	йй	ЙЙ	ЙЙ	40			0
000006AAA0:	00	00	00	00	00	00	00	B8	00	00	FF	FF	00	00	00	04		ÿÿ	•
000006AAB0:	ØØ	ЙЙ	ЙЙ	03	ЙЙ	90	5Ă	4D	88	CF	FF	50	ЙČ	83	ČЙ	10	🔹 💘 ?ZŃK	ΫŰΡ́Ϋ	łfà►
00000(0000-	25	- The second			46		TO	2.4	1 55		20	äň					0.0	- 21	Ano I

Figure 29: Payload 'encrypted' by reversing byte order.



Name	Disclosure Date	Rank	Description
exploit/windows/fileformat/office_word_hta	2017-04-14	excellent	Microsoft Office Word Malicious Hta Execution

Figure 30: The Metaploit Framework support was added for this exploit on 14 April.

The final payload is the Dimoc backdoor that connects to the C&C server at fillin.michellegipps[.]com.

THE EXPLOIT BUILDERS

The next logical step was the appearance of the underground exploit builders, which ignited an explosion of the use of this exploit.

Metasploit

Metasploit Framework support was added for the exploit on 14 April, only four days after the availability of the first sample (Figure 30).

Metasploit is not an underground tool; it is a legitimate commercial product with a free community edition, frequently used by security researchers. However, the disclosure of this module led to the development and release of a builder that was later heavily used by criminal groups.

Builder 1

This builder is a Python script, developed using a *Metasploit*-generated document as a skeleton template.

The code of this builder was first published on *GitHub* on 18 April 2017 [16], just four days after the *Metasploit* module, and is clearly based on a document generated by it.

In fact, the only difference between the two is that the *Metasploit*-generated document has author info in the header (*Microsoft*), while Builder 1 has this information removed.

The original Metasploit-generated file looked like this:

{\info

```
{\author Microsoft}
```

```
{\operator Microsoft}
```

}

{*\xmlnstbl {\xmlnsl http://schemas.microsoft.com/
office/word/2003/wordml}}

{

{\object\objautlink\objupdate\rsltpict\objw291\
objh230\objscalex99\objscaley101

Meanwhile, the file generated by Builder 1 looked like this:

 $\label{eq:loss} $$ \frac{1025}{100} + 1000 + 1000 + 1000 + 1000 + 1000 + 1000 + 1000 + 1000 + 1000 + 1000 + 1000 + 1000 + 1000 + 1000 + 1000 + 1000 + 1000 + 1000 + 1000 + 1000 + 1000 + 1000 + 1000 + 1000 + 1000 + 1000 + 1000 + 1000 + 1000 + 1000 + 1000 + 1000 + 1000 + 1000 + 1000 + 1000 + 1000 + 1000 + 1000 + 1000 + 1000 + 1000 + 1000 + 1000 + 1000 + 1000 + 1000 + 1000 + 1000 + 1000 + 1000 + 1000 + 1000 + 1000 + 1000 + 1000 + 1000 + 1000 + 1000 + 1000 + 1000 + 1000 + 1000 + 1000 + 1000 + 1000 + 1000 + 1000 + 1000 + 1000 + 1000 + 1000 + 1000 + 1000 + 1000 + 1000 + 1000 + 1000 + 1000 + 1000 + 1000 + 1000 + 1000 + 1000 + 1000 + 1000 + 1000 + 1000 + 1000 + 1000 + 1000 + 1000 + 1000 + 1000 + 1000 + 1000 + 1000 + 1000 + 1000 + 1000 + 1000 + 1000 + 1000 + 1000 + 1000 + 1000 + 1000 + 1000 + 1000 + 1000 + 1000 + 1000 + 1000 + 1000 + 1000 + 1000 + 1000 + 1000 + 1000 + 1000 + 1000 + 1000 + 1000 + 1000 + 1000 + 1000 + 1000 + 1000 + 1000 + 1000 + 1000 + 1000 + 1000 + 1000 + 1000 + 1000 + 1000 + 1000 + 1000 + 1000 + 1000 + 1000 + 1000 + 1000 + 1000 + 1000 + 1000 + 1000 + 1000 + 1000 + 1000 + 1000 + 1000 + 1000 + 1000 + 1000 + 1000 + 1000 + 1000 + 1000 + 1000 + 1000 + 1000 + 1000 + 1000 + 1000 + 1000 + 1000 + 1000 + 1000 + 1000 + 1000 + 1000 + 1000 + 1000 + 1000 + 1000 + 1000 + 1000 + 1000 + 1000 + 1000 + 1000 + 1000 + 1000 + 1000 + 1000 + 1000 + 1000 + 1000 + 1000 + 1000 + 1000 + 1000 + 1000 + 1000 + 1000 + 1000 + 1000 + 1000 + 1000 + 1000 + 1000 + 1000 + 1000 + 1000 + 1000 + 1000 + 1000 + 1000 + 1000 + 1000 + 1000 + 1000 + 1000 + 1000 + 1000 + 1000 + 1000 + 10000 + 1000 + 1000 + 1000 + 1000 + 1000 + 1000 + 1000 + 1000 + 1000 + 1000 + 1000 + 1000 + 1000 + 1000 + 1000 + 1000 + 1000 + 1000 + 1000 + 1000 + 1000 + 1000 + 1000 + 1000 + 1000 + 1000 + 1000 + 1000 + 1000 + 1000 + 1000 + 1000 + 1000 + 1000 + 1000 + 1000 + 1000 + 1000 + 1000 + 1000 + 1000 + 1000 + 1000 + 1000 + 1000 + 1000 + 1000 + 1000 + 1000 + 1000 + 1000 + 1000 + 1000 + 1000 + 1000 + 1000 + 1000 + 10000 + 10000 + 10000 + 10000 + 10000 + 10000 + 10000 + 10000 + 10000$

{\info

 $\{ author \}$

{\operator }

}

{*\xmlnstbl {\xmlns1 http://schemas.microsoft.com/
office/word/2003/wordml}}

{\object\objautlink\objupdate\rsltpict\objw291\
objh230\objscalex99\objscaley101

Later versions of the builder introduced another feature. The –x option will add obfuscation to the RTF output – random keywords are inserted at several locations, as shown in Figure 31.

Here, the random $\land NZOWDLYSVM$ blocks are inserted into the embedded object, and the download URL is inserted with the $\land 92a79a58c2a29bae81c59a37d171a0$ elements.

There were hundreds of documents generated by this builder within a couple of weeks – we can only provide a couple of examples. The distributed payload is a wide variety of malware, including Dofoil, Remote Utilities and Sennoma.

The following file was probably the first file generated by the builder, surfacing one day after the release of the builder. The sample was generated without obfuscation:

Hash: e310acf0a13351268df24721d1366f696bb4f0ed Original name: coolxm.rtf First seen: 19/04/2017 Downloads hxxp://135.84.177.155/svchost.exe.

There were also samples with obfuscation.

Obfuscation was added to the builder on 24 April 2017 (at least that is when the update was uploaded to *GitHub*), and we started to see these samples immediately after the release.

Hash: aa194b24f7017301c4f4d8ab60ede0b9d915cdf0 Original name: 2.rtf

Figure 31: Obfuscation inserted by Builder 1.



First seen: 23/04/2017 Downloads hxxp://192.168.56.1/test.doc.

The downloaded file is most likely a test document created during the development of the builder to test the new obfuscation feature, because the upload time predates the official release by a day.

```
Hash: aa194b24f7017301c4f4d8ab60ede0b9d915cdf0
Original name:
First seen: 24/04/2017
Downloads hxxp://5.79.98.106/logo.doc.
```

The downloaded file is the first document that we could find that used the obfuscation feature of this builder.

Builder 2

This builder represents a different development branch. It started with an earlier exploited document (the infamous Dridex downloader, that was already used by Player 2 in the evasion games), as clearly stated in the script itself:

```
#CVE-2017-0199
```

#create from: https://www.hybrid-analysis.com/sample/ ae48d23e39bf4619881b5c4dd2712b8fabd4f8bd6beb0ae167647 995ba68100e?environmentId=100

It adds a bit of randomness to the generated documents by inserting random meta info into the RTF header. This results in samples like this one:

{\info{\author B9bW7MOjGnwWJUJ4}{\creatim\yr2009\
mol0\dy13\hr12\min18}{\revtim\yr2009\mol0\dy13\hr12\
min21}{\version1}{\edmins3}{\nofpages1}{\nofwords36}
{\nofchars1585}{*company CxgxJRNxQIBtKKEM}{\
nofcharsws1585}{\vern27079}}

It may also insert a random tag in the middle of the download URL:

The first samples generated by this builder started to appear around 24 April 2017. After that we observed hundreds of malicious documents generated by it within a few weeks. The most notable payload distributed by this builder was the Cerber ransomware.

A full distribution site was found when following the download link of the sample with SHA1: ee19337c75a4afdc6b46f1a311a0 fd23815bf837. This downloaded the second stage from 5.101.5.24/0199/tasks/lxE5Hb/hta.php. The site was open for browsing and a large set of prebuilt documents were found there, as shown in Figure 32.

The site also conveniently stored the original builder and a slightly modified version of it (for no obvious reason), as shown in Figure 33.

The payload in this case was Kasidet (Neutrino bot).

Index of /0199/tasks

Name	Last modified	Size Description
Parent Directory		-
• 4Fx6ME/	2017-05-22 23:50	-
<u>5i2qpc/</u>	2017-05-15 15:22	-
13GdMz/	2017-05-15 15:21	-
<u>176dXe/</u>	2017-06-03 21:21	-
BTPEOx/	2017-05-22 23:49	-
BxI6YQ/	2017-05-12 18:42	-
GMXdbQ/	2017-05-17 02:17	-
Distance in the second	2017-06-09 12:48	-
I2xYKG/	2017-05-12 18:15	-
CaMRm/	2017-05-17 01:42	-
Disk <u>M0j5kF/</u>	2017-06-01 02:53	-
DCmpXH/	2017-05-15 15:28	-
D1ttGr/	2017-05-24 18:31	-
<u>PNTY40/</u>	2017-05-15 15:25	-
S4JIlr/	2017-06-03 21:13	-
WSjfGP /	2017-05-20 02:13	-
Wse0YP/	2017-05-15 15:29	-
🛅 <u>XjkIxe/</u>	2017-05-15 15:26	-
Discrete Street English Contract Contra	2017-06-06 19:28	-
🛅 <u>a8up59/</u>	2017-05-20 02:17	-
boigrr/	2017-05-25 14:13	-
CVYCyg/	2017-05-12 18:39	-
hY8nKO/	2017-05-20 02:16	-
hdBfHc/	2017-05-25 21:32	

Figure 32: Cerber distribution site.

<u>Name</u>	Last modified Size Description
Parent Directo	ry -
2017.py	2017-06-01 02:52 10K
2017_old.py	2017-05-12 18:01 10K
2017_old1.py	2017-05-24 18:28 10K
get_evil_rtf.php	2017-05-12 18:04 1.4K
tasks/	2017-06-09 12:48 -

Figure 33: Exploit builder stored on site.

Samples:

Hash: d0756e4b252521bafeab10f4db15505727efd75b Original name: Порядок определения размера пени .doc First seen: 24/04/2017

Downloads hxxp://87.120.254.189/BFbGXDVNjwJaGfFg.txt.

This is probably the first sample generated by this builder.

Hash: 7a4ae8b7fa54d1685c99bf0fac04153a0f873a03 Original name: coolxm.rtf First seen: 27/04/2017 Downloads hxxp://wowaskopoq.top/1.xls

The downloaded file is not an *Excel* workbook, as the extension would suggest, but a *Windows* executable that drops the Cerber ransomware.

Interestingly, this builder was used by groups distributing Cerber and Kasidet. In the past, these groups had showed no interest in using *Office* exploits for malware distribution. But as opportunity presented itself in the form of a fresh exploit, they did not hesitate to use it.

A Contraction of the second se

Builder 3

This builder was found in the open directory on subaat.com, along with a lot of other tools:

ndex of /files	
Parent Directory	
 (1) Facebook 3.MP4 	
• 18622269 1319089991459758 8391949054533842002 n.	scr
 19396896 172442873293495 6790983679419603674 n.e. 	xe
• 2012.doc	
• 2015.doc	
• <u>2016.doc</u>	
• <u>2016hta.hta</u>	
• <u>2017.doc</u>	
• <u>25jul.exe</u>	
<u>26jul.exe</u>	
• <u>28jul.exe</u>	
• <u>5555.exe</u>	
• <u>714.exe</u>	
<u>Action Screen Recorder.rar</u>	
• <u>App.APK</u>	
<u>Application.apk</u>	
<u>Army Full Book.pdf</u>	
• <u>BSO</u>	
<u>Backdoor.exe</u>	
<u>Client.exe</u>	
 <u>CodeluxCrypterV2.6.1.rar</u> 	
• <u>Cry.EXE</u>	
 <u>DarkComet v5.3 special edition.rar</u> 	
<u>DarkShadeRat.exe</u>	
• <u>Detail.xls</u>	
<u>EhsanCV.pdf</u>	
• <u>FOREX.rar</u>	
• <u>File.exe</u>	
• <u>HP</u>	
 IDM Universal Crack.rar 	
 IDM Universal Web Crack.rar 	
• <u>KHADIM.doc</u>	
<u>KMSAuto Net.exe</u>	
 Lost®Door_E-Lite_v9.1.zip 	

Figure 34: Repository containing the builder.

This builder appears to have been released by a well-known player, known by the handle kareem.alex1, who was also very active with AKBuilder [17].

W Silent Doc Exploit(CVE-2017-0199) Builder by skype: kareem.alex1	800
Download - Excute- Hta	
127.0.0.1/test.hta	
Build	

Figure 35: Kareem.alex1 is a well-known figure.

Just as in the case of AKBuilder released by the same author, this is a wrapper, Builder 1 is repackaged and protected with the MPress runtime cryptor. The Python script is dropped into the %TEMP% directory and executed with a simple batch file:

cmd /c C:\Python27\python.exe dle.py -M gen -w usx.doc -u 127.0.0.1/test.hta -x 1

CONCLUSIONS

We have seen that the new *Office* exploits completely replaced the old ones. This is a result of the appearance of a new

generation of exploit builders, which are usually available for free in the public domain. Criminal groups simply switched to the new builders.

The easy availability of fresh *Office* exploits is a great temptation that pushed a handful of high-end cybercrime groups (those behind Trickbot, Kasidet, etc.) to use them in their distribution campaigns, even though in the past they had showed no interest in *Office* exploits.

We have observed an accelerated timeline for the new *Office* vulnerabilities. Previously, it took a couple of months for the appearance of the exploit builders and the escalation to cybercrime campaigns. Nowadays it takes only a couple of weeks to reach the same threat level. This forces defenders into shorter reaction times in patch deployment and protection development.

REFERENCES

- [1] https://www.sophos.com/en-us/medialibrary/PDFs/ technical%20papers/CVE-2012-0158-An-Anatomy-ofa-Prolific-Exploit.PDF.
- [2] https://www.proofpoint.com/us/threat-insight/post/ unraveling-ThreadKit-new-document-exploit-builderdistribute-The-Trick-Formbook-Loki-Bot-malware.
- [3] https://blog.talosintelligence.com/2018/06/my-littleformbook.html.
- [4] https://github.com/embedi/CVE-2017-11882.
- [5] https://portal.msrc.microsoft.com/en-US/securityguidance/advisory/CVE-2017-11882.
- [6] https://home.treasury.gov/news/press-releases/sm0410.
- [7] http://www.anonysec.cn/2017/12/01/cve-2017-182combined-with-msf-replication/.
- [8] https://heimdalsecurity.com/blog/security-alertmalicious-exploit-kits-target-microsoft-office/.
- [9] https://twitter.com/itsreallynick/ status/955469701022273536.
- [10] https://securingtomorrow.mcafee.com/mcafee-labs/ critical-office-zero-day-attacks-detected-wild/.
- [11] https://www.fireeye.com/blog/threat-research/2017/04/ acknowledgement_ofa.html.
- [12] https://www.proofpoint.com/us/threat-insight/post/ dridex-campaigns-millions-recipients-unpatchedmicrosoft-zero-day.
- [13] https://portal.msrc.microsoft.com/en-US/securityguidance/advisory/CVE-2017-0199.
- [14] https://www.fireeye.com/blog/threat-research/2017/04/ cve-2017-0199-hta-handler.html.
- [15] https://www.proofpoint.com/us/threat-insight/post/ microsoft-windows-intruder-integrates-cve-2017-0199utilized-cobalt-group-target.
- [16] https://github.com/bhdresh/CVE-2017-0199.
- [17] https://www.virusbulletin.com/conference/vb2017/ abstracts/when-worlds-collide-story-office-exploitbuilders.



